ESSA Boot Camp

July 28-29, 2016

Hyatt Regency Chicago Chicago, Illinois

People in this room are united by one thing:

A belief in the capacity of all children.

There's not a person here who doesn't have a real sense of urgency about improving America's schools, especially their effectiveness in serving the needs of low-income students, students of color, English learners and students with disabilities.

We come at it, of course, through different routes and in sometimes very different ways...

- As parents who want the best not just for their own children, but for all children;
- As employers who want not just a better prepared workforce but a DIVERSE and better prepared workforce;
- As advocates for whom the deep inequities in American schools are simply intolerable.

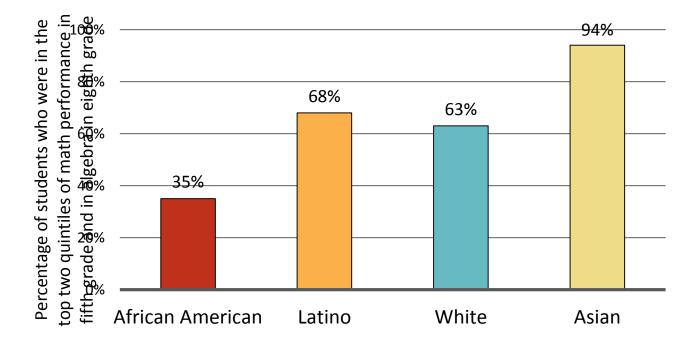
The numbers move us...

Ongoing Opportunity Gaps: National Inequities in State and Local Revenue Per Student

	Gap
High Poverty vs.	-\$1200
Low Poverty Districts	per student
High Minority vs.	-\$2,000
Low Minority Districts	per student

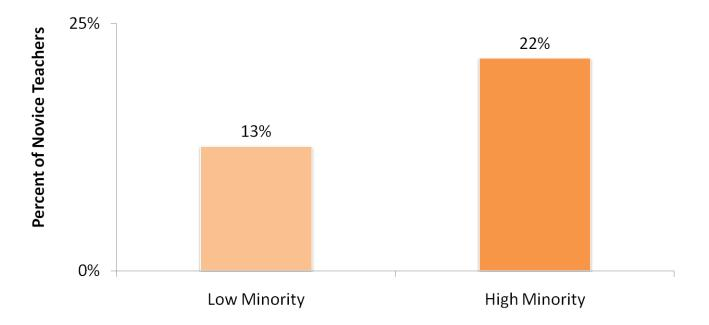
Education Trust analyses based on U.S. Dept of Education and U.S. Census Bureau data for 2010-12

Ongoing Opportunity Gaps: Even African-American students with *high math performance* in fifth grade are unlikely to be placed in algebra in eighth grade



Source: NCES, "Eighth-Grade Algebra: Findings from the Eighth-Grade Round of the Early Childhood Longitudinal Study, Kindergarten Class of 1998-99 (ECLS-K)" (2010).


Ongoing Opportunity Gaps: Students at high-minority schools more likely to be taught by novice* teachers.



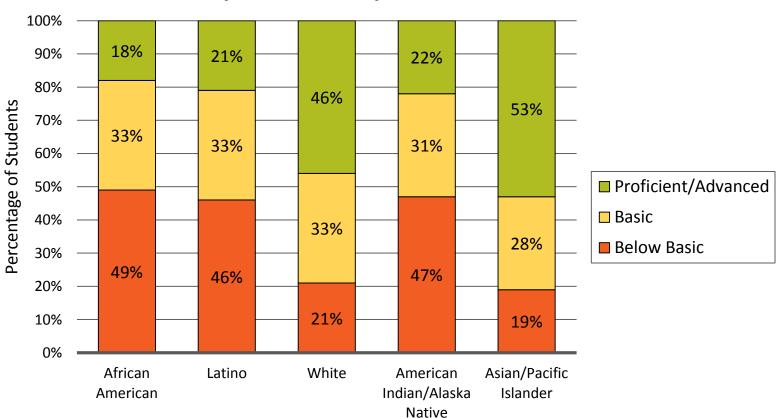
Note: High minority school: 75% or more of the students are Black, Hispanic, American Indian or Alaskan Native, Asian or Pacific Islander. Low-minority school: 10% or fewer of the students are non-White students. Novice teachers are those with three years or fewer experience.

Source: Analysis of 2003-2004 Schools and Staffing Survey data by Richard Ingersoll, University of Pennsylvania 2007.

Ongoing Opportunity Gaps: Los Angeles: Black, Latino students have fewer highly effective teachers, more weak ones.



2015 NAEP Grade 4 Reading



By Race/Ethnicity – National Public

Source: National Center for Education Statistics, NAEP Data Explorer, http://nces.ed.gov/nationsreportcard/nde/

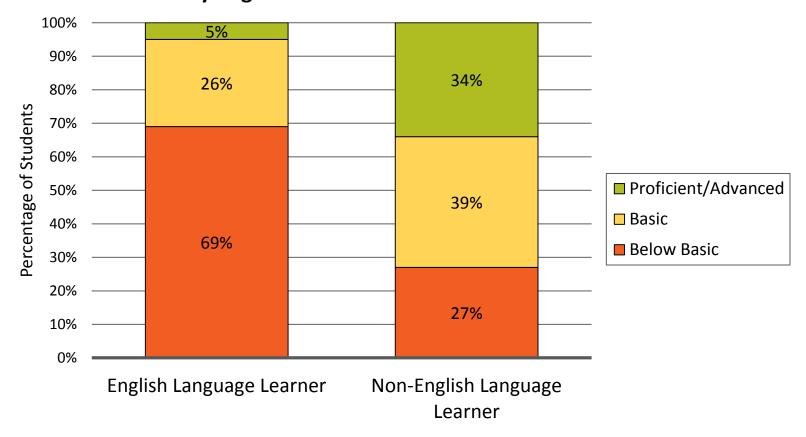
2015 NAEP Grade 4 Reading

By Special Education Status – National Public 100% 12% 90% 38% 80% 21% Percentage of Students 70% 60% Proficient/Advanced 50% 35% Basic 40% 67% Below Basic 30% 20% 27% 10% 0% Identified as student with a Not identified as student disability with a disability

Source: National Center for Education Statistics, NAEP Data Explorer, http://nces.ed.gov/nationsreportcard/nde/

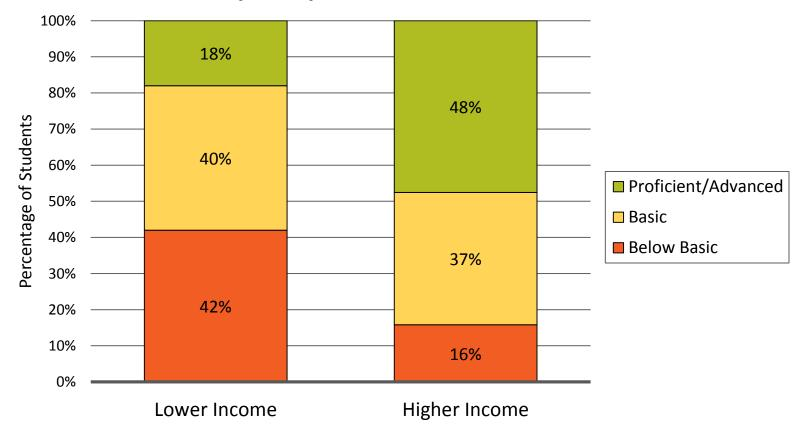
2015 NAEP Grade 8 Math

By English Learner Status – National Public




2015 NAEP Grade 8 Math

By Family Income – National Public



But the children behind those numbers move us even more.









We are here because we feel an enormous sense of urgency about this continued squandering of talent.

And we want our schools to feel that same sense of urgency—and get the support they need to improve. Now, not five years from now. Or ten.

Well, guess what?

When a school gets an "A" (or a "B") rating on the state accountability system, even if the poor children, or the students with disabilities, or the English Learners or the students of color are lagging behind and not improving...

...there goes the urgency.

And if you have a whole lot of indicators on a giant dashboard, with nothing—and nobody mattering very much...

...there goes the urgency.

Yes, there's a lot of research to back that up.

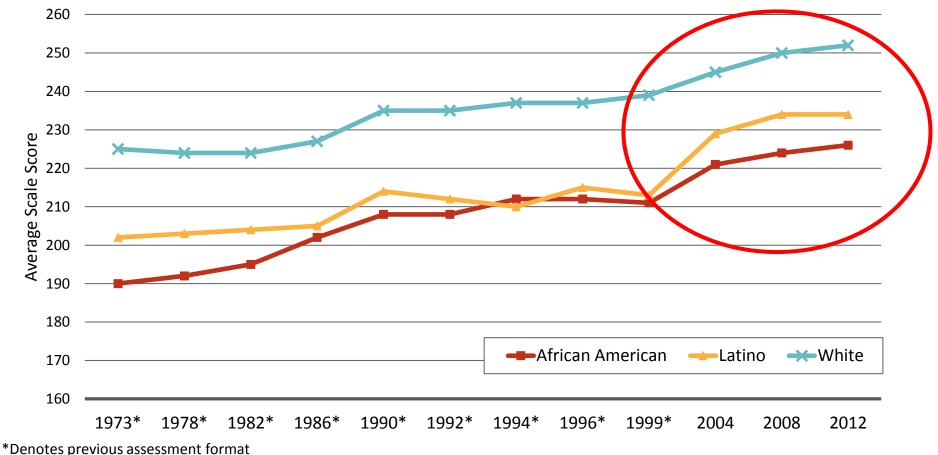
(see *Pacts Americana* for a nice summary)

But you don't have to be a rocket scientist to understand that.

Since we have had annual testing, robust public reporting, and strong accountability for every group of students, the gaps between groups that were mostly widening during the nineties...

Performance rising for all groups of students

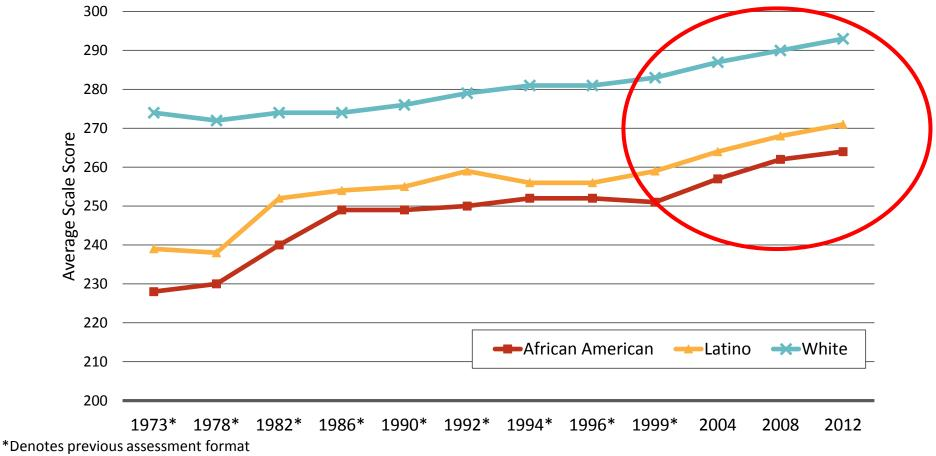
9 Year Olds – NAEP Math



Source: National Center for Education Statistics, "The Nation's Report Card: Trends in Academic Progress 2012"

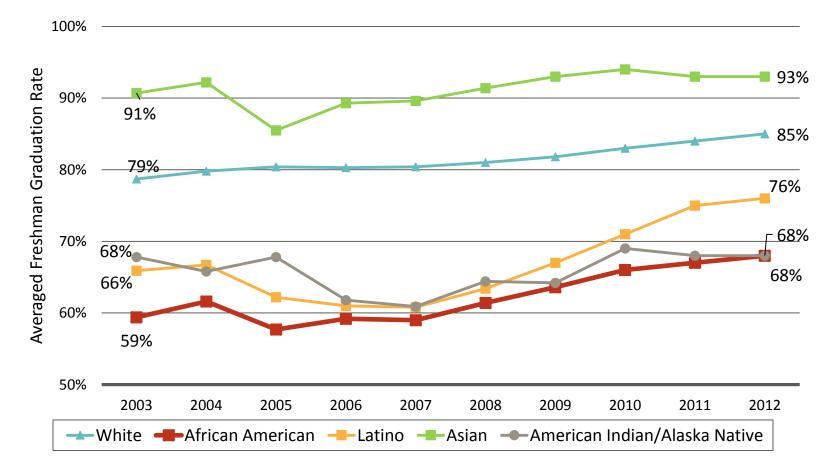
Performance for all groups has risen dramatically

13 Year Olds – NAEP Math



Source: National Center for Education Statistics, "The Nation's Report Card: Trends in Academic Progress 2012"

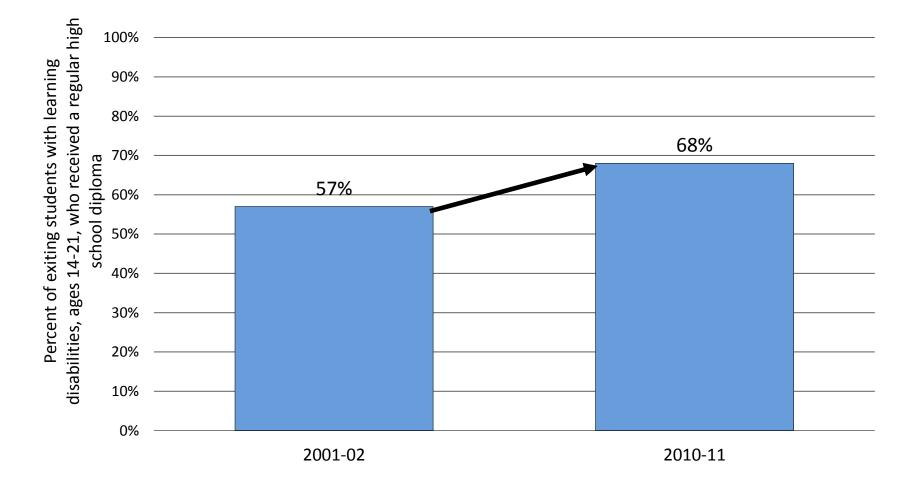
Rising graduation rates, especially for black and Latino students



Note: Averaged Freshman Graduation Rate is the estimated percentage of entering freshmen who graduate from high school four years later. Source: U.S. Department of Education, National Center for Education Statistics, Common Core of Data, <u>http://nces.ed.gov/ccd/data_tables.asp</u>.

© 2015 THE EDUCATION TRUST

Increasing percentage of students with learning disabilities are earning a regular high school diploma



Source: National Center for Learning Disabilities, 2014, The State of Learning Disabilities, Third Edition, http://www.ncld.org/wp-content/uploads/2014/11/2014-State-of-LD-FINAL-FOR-RELEASE.pdf

© 2015 THE EDUCATION TRUST

We need to **speed up** that progress, not slow it down.

And anybody who thinks that we are somehow going to move **FASTER** when nobody is pushing—and when our "accountability systems" give every school a pass—is living on some other planet.

That's why two broad-based coalitions -Business/Civil Rights Coalition and **Civil Rights Principles Coalition** worked so hard to strengthen the accountability provisions of the law.

But we all know that the devil is in the details. The details will be decided by states. And those decisions are more likely to be influenced by your advocacy than by any of us.

That is why many of those organizations worked together to build a strong policy R and D process. And to put together several convenings for you.

Kids Can't Wait: A Joint Process Among Partners





National **Urban League**



CDASSOCIATION OF UNIVERSITY CENTERS ON DISABILITIES RESEARCH, EDUCATION, SERVICE



U.S. CHAMBER OF COMMERCE FOUNDATION

The Leadership Conference **Education Fund**

DEMOCRATS for EDUCATION REFORM



Championing the Success of English Learners









The Education Trust

None of us is naïve:

Even the best accountability systems do not themselves produce higher achievement.

But ask the best school leaders and they will tell you:

Like low-level standards, bad accountability systems utterly undercut improvement efforts.

Message today:

If you care about advancing the achievement of lowincome students, students of color, English Learners or students with disabilities, you *can't afford NOT to get involved*.

Yes, I know that engaging once again on controversial topics like testing...

Or arcane topics like the details of school ratings systems...

Probably makes many of you nauseous.

ESSA Boot Camp | July 2016

But if we have learned anything, it is this:

- what (and who) gets measured, ends up mattering; and,
- what matters *most* ends up driving attention, energy and resources.

So, whether your focus is on narrowing opportunity and achievement gaps in general...

Or on specific issues like early reading, college readiness, disproportionate discipline, or chronic absenteeism...

Learn what process your state has put into place to support its decision making.

Educate yourself. Build alliances. And get involved! And if you haven't started that already, today is your chance.

A few concrete examples.

Testing.

ESSA Boot Camp | July 2016

Why did civil rights and disabilities organizations fight so hard to maintain the requirement for annual assessment?

Because long experience has taught us that kids who aren't tested don't count.

We won that fight.

But opponents are continuing their efforts through two strategies: opt outs and local assessment.

Goal of the first: to convince enough parents to opt out to render school-level data meaningless.

Goal of the second: by returning testing to local control, nobody has any comparable data.

Whether you are focused on early reading, on STEM performance or on college readiness...

That is very dangerous.

Yet academic performance not the only thing you care about.

Many of you may be working on things like chronic absenteeism, SEM skills, or disproportionate discipline.

Good news: ESSA requires a lot more reporting about these things...and more.

Also allows states to include more indicators of school quality in their school ratings system.

A lot about that sounds exciting:

- Chronic absenteeism;
- Disproportionate discipline;
- Parent and student engagement, satisfaction;
- College going/remediation.

But the devil is very much in the details.

With every addition there is the probability of less attention to something else.

Risk: Schools will get "A's" when students measure well on surveys of "self-regulation" or "growth mindset—or parents report satisfaction—even when achievement results are going backward. And even these thorny issues pale in comparison to the most complicated (and important) of all: how to make sure that the progress of every group of children matters.

We hope that this meeting will help prepare you to weigh in on some of these tough questions.

Also, a chance to swap advocacy strategies with groups from across the country—and to size up the challenges in your own state.



- Indicators:
 - Ratings;
 - Improvement Actions, including supports and interventions.

Ten Principles for Equity- and Improvement-Focused Accountability Systems

- 1. Focuses on improvement for all students in all schools.
- 2. Makes the main thing the main thing.
- 3. Sets clear improvement expectations both for students overall and for every group of young people.
- 4. Clearly communicates to families, educators, students and the public whether schools are meeting expectations for all groups of students.
- 5. Expects immediate action whenever any group of students is struggling.

- 6. Generates additional data to inform the improvement process.
- 7. Incentivizes and supports evidence-based solutions.
- 8. Makes families full partners in the improvement process.
- 9. Holds districts accountable for doing the parts that only they can do.
- 10. Keeps close tabs on progress and doesn't keep kicking the can down the road.

